# Rail Programs and Facilities Engineering Quarterly Report



## Station Improvements



Project	Cost (millions)	2013	2014	2015	2016	2017	2018	2019	2020
Laguna Niguel/Mission Viejo Metrolink Station/Americans with Disabilities Act Ramp Improvements	\$8.52	1 1							
Orange Metrolink Station Parking Structure	\$18.55				1 1 1			1 1 1	
Placentia Metrolink Station (on hold)	\$23.42				1 1 1				
Anaheim Canyon Metrolink Station Improvements	\$20.05	1 1 1							1 1 1
Anaheim Regional Transportation Intermodal Center	\$187.00				1 1 1			1 1 1	
Fullerton Transportation Center Elevator Upgrades	\$3.50	1 1 1						1 1 1	
Total	\$261.04	Note: All C	osts do not	include righ	nt-of-way (R	ROW) exper	ises.		

Project Definition Report Project Approval/Environmental Document (PA/ED) Final Design

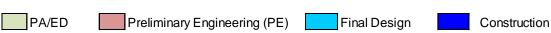
Construction California Transportation Commission Funding Approval

### LOSSAN Grade Separation Projects



### Schedule / Cost

Project	Cost (millions)	2013	2014	2015	2016	2017
17th Street - Santa Ana	\$55.00					
Sand Canyon Avenue - Irvine	\$56.00					1 1
Santa Ana Boulevard - Santa Ana (Santa Ana Lead) <sup>1</sup>	\$73.30	1 1				
State College Boulevard - Anaheim <sup>2</sup>	\$92.00	1 1		1 1		1 1 1 1 1 1
TOTAL	\$276.30					



<sup>&</sup>lt;sup>1</sup> Latest City estimate

<sup>&</sup>lt;sup>2</sup> Pending \$46 Million funding from California High-Speed Rail Authority

### Rail Corridor Improvements

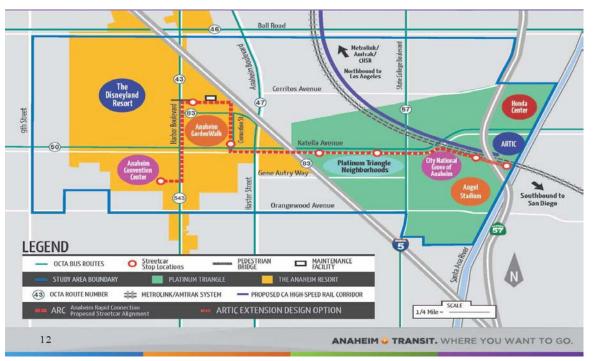


Schedule / Cost

Project	Cost Illions)	20	13		2014		201	5
San Clemente Beach Trail Crossings Audible Warning System	\$ 4.50				i I			
Laguna Niguel-San Juan Capistrano Passing Siding	\$ 25.27			Î	Ì			
Positive Train Control Program (Orange County Transportation Authority (OCTA) Share)	\$ 39.92		İ				] ]	
Rail ROW Slope Stabilization	\$ 2.00							
Total	\$ 71.69							



# Transit Extensions to Metrolink: Anaheim Rapid Connection



Development Funding Through PE								
Project Phase	Approved Budget (including City Match)							
Initial Needs Assessment	\$100,000							
Alternatives Analysis and Environmental Clearance	\$6,000,000							
Project Development/PE *	\$13,352,000							
TOTAL	\$19,452,000							

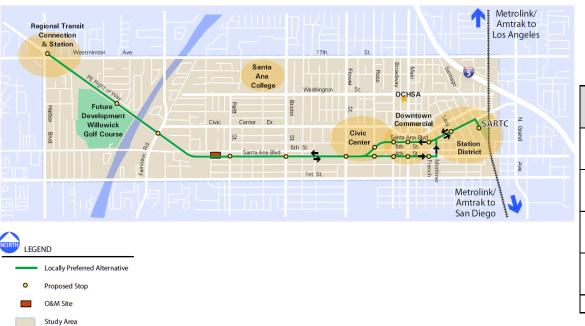
*PE funds	accessible	pending (	OCTA ar	nd Federal	Transit
Administra	ation (FTA) a	approval			

Schedule	2013	2014	2015	2016	2017	2018	2019	2020
Alternatives analysis, state/federal environmental clearance, and conceptual engineering	1 ! !	!!!					1 1 1	1 1 1
Project Development/Engineering*			1 1 1				1 1 1	
Construction**		1 1			1 1 1	!		

<sup>\*</sup>Phase partially funded

<sup>\*\*</sup> Phase not funded

# Transit Extensions to Metrolink: Santa Ana/Garden Grove Fixed-Guideway



Development Funding Through PE								
Project Phase	Approved Budget (including City Match)							
Initial Needs Assessment	\$100,000							
Alternatives Analysis and Environmental Clearance	\$6,488,000							
Project Development/PE*	\$5,541,700							
TOTAL	\$12,129,700							

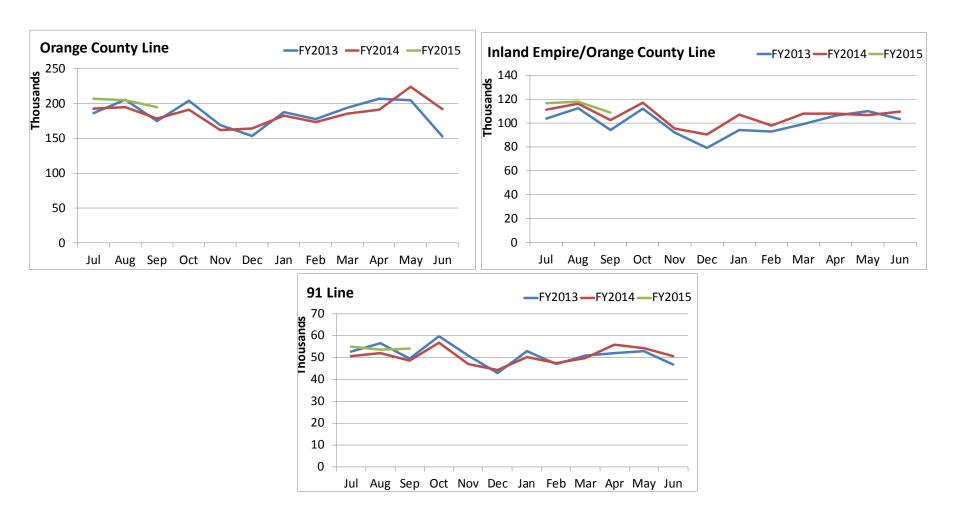
\*PE funds accessible pending OCTA and FTA approval

<u> </u>			
		 1111	

<sup>\*</sup> Phase partially funded

<sup>\*\*</sup> Phase not funded

### Metrolink Ridership



### Rail Operations

#### **Project**

#### **Angels Express 2014**

- 43,973 total boardings for all 51 games served
- Weekday 7:05 p.m. home games
- Orange County Line 51 weekday games
- Inland Empire Orange County Line 11 Friday games
- \$208,520 grant from the Mobile Source Air Pollution Review Committee (Tier 2 locomotives)
- July Promotion Nearly 600 kids 18 years old and under rode the Angels Express for free on Monday through Thursday 7:05 p.m. home games
- The highest Angels Express ridership to date occurred on Friday, August 29, 2014, with 2,794 passengers
- The Angels went to the playoffs and the Angels Express carried 4,118 passengers on special and regular service to the 2 postseason home games

#### Weekend 91 Line Service

- 91 Line Weekend Service launched on July 5, 2014
- Two Northbound and Two Southbound trips on Saturdays and Sundays
- Averaged at 3,873 passengers per month in July, August, and September 2014

#### **Rail Safety Month**

- September 2014 was rail safety month
- A press conference was held on September 4, 2014 in partnership with Metrolink and Operation Lifesaver
- Mark Kalina, Operation Lifesaver representative, Orange County Supervisor Todd Spitzer, and Chief Executive Officer Darrell Johnson spoke on behalf of Rail Safety





## Facilities Engineering

Project		Cost (millions)		2013				2014				2015		
GWTC - Surface Parking	\$	1.50	•	] ]	! !					•			, , , ,	1
Irv CC Base - Maintenance Building Hesating, Ventilating, Cooling	\$	0.76		I I	I I								I I	
GG Base - Heating, Ventilation, and Air Conditioning Replacement Operations Building	\$	0.45		 	I I	] 	-	l l			•	I I	ı	 
Ana, GG, Irv SC Bases - Underground Storage Tanks Removal	\$	1.18	-	1 1				-	}				, I	
NPTC - Trellis Beam Repair	\$	0.06		 	i i				-		-		ı	
GG Base - Vehicle Inspection Station Equipment Canopy	\$	0.17		l I	i i	l I		þ	1			•	I I	i .
All Bases - Bus Wash Run-Off Mitigation	\$	0.66		I I	i	!	•	I	1		•		I	1
All Bases - Brake Check Pit Safety Nets	\$	0.13		i			•		}			•	i	1
Ana, GG Bases - Paint and Coatings	\$	0.45	-	i I		i		i	•					I
BPNR - Pavement Reconstruction	\$	0.15		] 	l I	i i		-					l I	
Irv CC Base - Facility Modifications	\$	0.60		- 					1				ı	i
TOTAL	\$	6.11		_	_				•					

Final Design

Bid

Construction

### **OCTA Facility Legend:**

Ana	Anaheim Bus Base
GG	Garden Grove Bus Base
Irv CC	Irvine Construction Circle Bus Base
Irv SC	Irvine Sand Canyon Bus Base
BPNR	Brea Park-and-Ride
GWTC	Golden West Transportation Center
NPTC	Newport Transportation Center

