### Measure M2 Quarterly Progress Report October 2021 through December 2021







## M2 Quarterly Report Overview



- Ø
- Highlights the successes and challenges of M2 Program activities
- Reports progress on the Next 10 Plan deliverables
- Provides budget and schedule information



Includes revenue and expenditure actuals, in addition to local allocations



#### ENVIRONMENTAL

A total of 5% of OC Go Freeway Program funds is allocated to the Freeway Environmental Mitigation Program

A total of 2% of the overall OC Go Program funds is allocated to the Environmental Cleanup Program

# M2 Freeway Program



- 13 completed
- 4 in construction
- 9 in/nearing final design
- 4 in various stages of development

# 645,137 Freeway Service Patrol motorist assists and lane clearances

### 2<sup>nd</sup> Quarter Highlights:

✓ SR-55 (I-405 to I-5) – Advertised for construction

✓I-405 (SR-73 to I-605) – Edinger Avenue and Bolsa Chica Road bridges completed

3





I-5 – Interstate 5 I-405 – Interstate 405 I-605 – Interstate 605 SR-55 – State Route 55 SR-73 – State Route 73

# 4

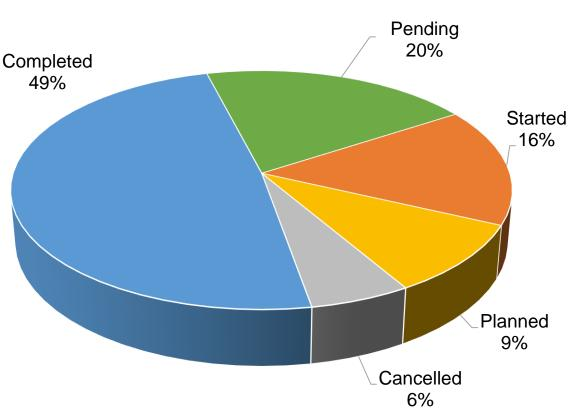
### M2 Streets and Roads Program

### \$984 million provided to local jurisdictions to date:

- Approximately \$536 million in flexible funding
- 151 street capacity improvement projects
- 120 signal synchronization projects

### 2<sup>nd</sup> Quarter Highlights:

- Regional Traffic Signal Synchronization
  Program update
- ✓ 12th call for projects under review
- ✓ Semi-annual review of the Comprehensive Transportation Funding Programs



Measure M2 Streets and Roads Program

Status



#### OC – Orange County

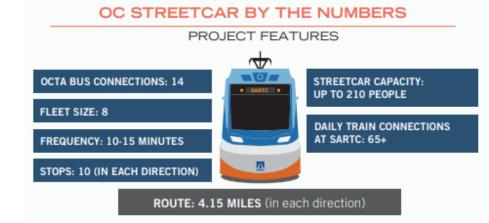
# M2 Transit Program

- Continued Metrolink service as well as station, track and grade crossing safety improvements
- OC Streetcar underway
- 26 community-based circulators
- \$96.2 million allocated to expand mobility choices for seniors and persons with disabilities
- 112 transit stop enhancements

#### 2<sup>nd</sup> Quarter Highlights:

- ✓ Anaheim Canyon Station Project progress update
- ✓OC Streetcar Project progress update









# M2 Environmental Programs

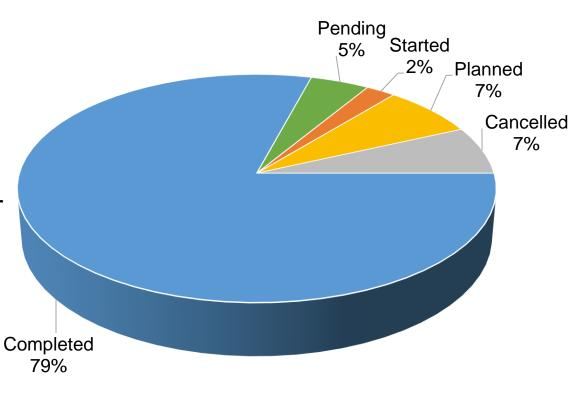
#### **Environmental Cleanup Program**

- Over \$54 million allocated for 206 water quality projects
  - ✓ 45.3 million gallons of trash captured

#### **Freeway Environmental Mitigation Program (EMP)**

- Preserved 1,300 acres of open space and restored nearly 350 acres of habitat
- Streamlined biological and water quality permitting for freeway projects
- Established endowment to protect mitigation properties
- 2<sup>nd</sup> Quarter Highlight
- ✓ M2 EMP update

#### Measure M2 Environmental Cleanup Program Status





### **PMO** Activities



- Monitor M2 Program Risks and Challenges
  - Capital Projects
  - Sales Tax Revenue/Next 10 Plan
  - Market Conditions
- Ordinance Safeguards
  - Triennial Performance Assessment
  - Ordinance Tracking Matrix



COVID-19 - Coronavirus Next 10 Plan - Next 10 Delivery Plan PMO – Program Management Office





- Status of Next 10 Delivery Plan progress
- Success and challenges of M2 implementation
- Comprehensive resource for information on all aspects of M2 Transportation Investment Plan
- Transparent and fulfills Ordinance No. 3 requirements
- Available to the public via the OCTA website: <u>https://www.octa.net/About-OC-Go/OC-Go-(2011-2041)/Documents-and-Reports/</u>

