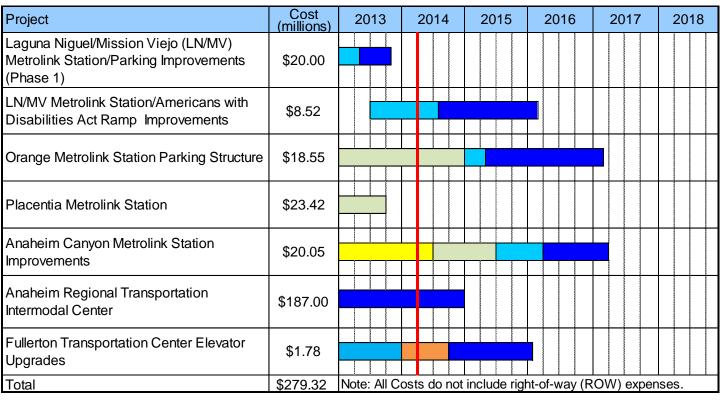
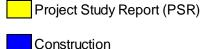
Rail Programs and Facilities Engineering Quarterly Report

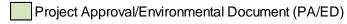


Station Improvements










Final Design

California Transportation Commission Funding Approval

LOSSAN Grade Separation Projects



Schedule / Cost



PA/ED Preliminary Engineering (PE) Final Design Construction

Rail Corridor Improvements



Schedule / Cost

Project	Cost illions)		20	13	2014		2015	
San Clemente Beach Trail Crossings Audible Warning System	\$ 4.50							
Laguna Niguel-San Juan Capistrano Passing Siding	\$ 25.27							
Positive Train Control Program (Orange County Transportation Authority Share)	\$ 39.92							
Rail ROW Slope Stabilization	\$ 2.00					 -		
TOTAL	\$ 71.69	ľ						•

Go Local Fixed-Guideway Program: Anaheim Rapid Connection



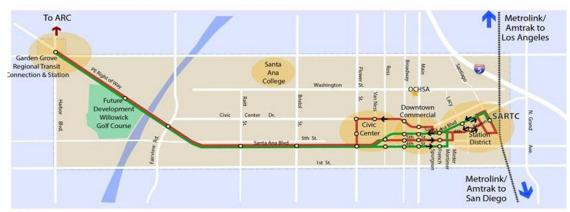
	Developme	nt Fundi	ng Through PE	
	0.074		Olt .	Takal
	OCTA	Source	City	Total
Step 1	\$100,000	M1	\$0	\$100,000
Step 2	\$5,900,000	M1	\$100,000	\$6,000,000
Step 3	\$2,272,000	5307	\$284,000	
(Pre PE)	\$284,000	M2 (S)		\$2,840,000
Step 3 (PE)	\$8,409,600	5307	\$1,051,200	
	\$1,051,200	M2 (S)		\$10,512,000
TOTAL	\$18,016,800		\$1,435,200	\$19,452,000

Schedule*		2009		2010		2011		2012		2013		2014		2015		5	2016		20	17	2	2018		
Alternatives analysis, state/federal environmental clearance, and conceptual engineering	[T							***************************************			***************************************	
PE																								
Final Design/Construction**																***************************************								

^{*}Schedule subject to change pending finalizing of Federal Transit Administration (FTA) guidance implementing Moving Ahead for Progress in the 21st Century (MAP-21).

^{**} Phase not currently funded

Go Local Fixed-Guideway Program: Santa Ana/Garden Grove



	Developme	nt Fundi	ng Through PE	
	ОСТА	Source	City	Total
Step 1	\$100,000	M1	\$0	\$100,000
Step 2	\$5,900,000	M1	\$100,000	\$6,488,000
	\$488,000	M2		
Step 3 (Pre PE)	\$529,360	5307	\$66,170	
	\$66,170	M2 (S)		\$661,700
Step 3 (PE)	\$3,904,000	5307	\$488,000	
			\$488,000	\$4,880,000
TOTAL	\$10,987,530		\$1,142,170	\$12,129,700



Schedule*	2	2009	9	2	010	2	011	20	12	20	13		20	14	201	15	2	2016	6	20)17	201	8
Alternatives analysis, state/federal environmental clearance, and conceptual engineering								-															
PE																							
Final Design/Construction**					000000000000000000000000000000000000000			-			0000000	П						į					

^{*}Schedule subject to change pending finalizing of FTA guidance implementing MAP-21.

^{**} Phase not currently funded

Rail Operations

Project

Angels Express 2014

- · Began March 31, 2014, with 692 boardings
- Weekday 7:05 p.m. home games
- · Orange County Line 51 weekday games
- · Inland Empire Orange County Line for 12 Friday games
- \$208,520 grant from the Mobile Source Air Pollution Review Committee (Tier 2 locomotives)

San Juan Capistrano Metrolink Marketing

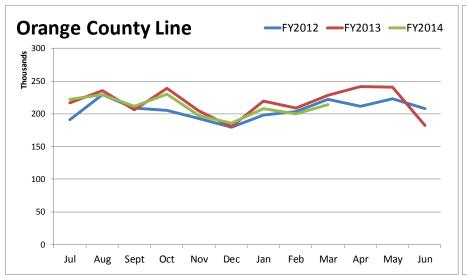
- Interstate 5 Ortega Highway Interchange construction traffic mitigation
- · Promote Metrolink service
- OCTA hosting quarterly events

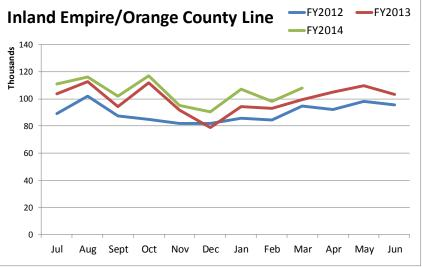


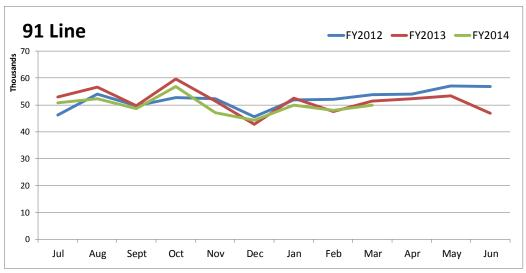




Metrolink Ridership







Facilities Engineering

Project	(mi	Cost Ilions)		2013	2014	2015
GWTC - Surface Parking	\$	1.50				
Ana, GG, Irv CC, Irv SC Bases - Security Fences & Gates	\$	0.76				20000000
GG Base - HVAC Replacement Operations Building	\$	0.45				
Ana, GG, Irv SC Bases - Underground Storage Tanks Removal	\$	1.18				00000000
NPTC - Trellis Beam Repair	\$	0.06				
GG Base - Vehicle Inspection Station Equipment Canopy	\$	0.17				
All Bases - Bus Wash Run-Off Mitigation	\$	0.66				
All Bases - Brake Check Pit Safety Nets	\$	0.13				
Ana, GG Bases - Paint And Coatings	\$	0.45		//////		000000000000000000000000000000000000000
BPNR - Pavement Reconstruction	\$	0.15				3000000000
Irv CC Base - Facility Modifications	\$	0.60	-			
TOTAL	\$	6.11				

Final Design Bid



Construction

OCTA Facility Legend:

Ana	Anaheim Bus Base
GG	Garden Grove Bus Base
Irv CC	Irvine Construction Circle Bus Base
Irv SC	Irvine Sand Canyon Bus Base
BPNR	Brea Park-and-Ride
GWTC	Golden West Transportation Center
NPTC	Newport Transportation Center

